

ABOUT US

ESTABLISHED IN

1987

Central Mountain Air (CMA) is a western Canadian privately owned and operated airline. Our team has over 35 years of experience in providing highly specialized charter services.

SAFETY FIRST

Our logistics capabilities and alliances ensure that we can meet and surpass the highest standards of safety and performance. Our state-of-art communications center is available 24 hours a day, 7 days a week. We go above and beyond!

30+ CMA'S FLEET Our combined fleet, along with our sister company
Norther Thunderbird Air (NTA), operates over 30 aircraft
range that include Beechcraft 1900Ds, Dornier 328s, De
Havilland Dash 8-100, 200, 300, King Air 350, 350i and
access to our affiliates Dash 8-400 and CRJ 100/200s.
We are ready to cater to your every need.

COMMITTED TO SAFETY

YOUR SAFETY IS OUR FIRST PRIORITY.

WE ARE CERTIFIED BY ONE OR MORE OF THE FOLLOWING INDEPENDENT ORGANIZATIONS AND SAFETY AUDITORS.



CTA plays a crucial role in ensuring that airlines operating in Canada comply with rules and regulations that promote safety, consumer protection, and fair competition.



The TCCA issue and enforce regulations and minimum standards covering manufacturing, operating, and maintaining aircraft. The safe and efficient use of navigable airspace is one of our primary objectives.



International Aviation Safety
Program which uses Basic Aviation
Risk Standards to review aircraft
operators supporting companies
in the resource sector,
humanitarian, government and
insurance organizations, in their
risk oversight of contracted
aviation activities.



Provides CMA the expertise in various aspects of aviation safety, including risk management, safety management systems (SMS), and regular safety audits to ensure compliance with aviation safety regulations and standards.







This revolutionary aircraft is equipped with top-of-the-line avionics systems and designed for your comfort with state-of-the-art Flex Cabin capability.

Provides short field performance enabling it to land at more airports.

Manufacturer: Beechcraft

Cabin: 9 Seats

Flight Crew: 2 Pilots Flight Attendants: 0

Speed: 555KPH
Altitude: 12,500M
*Operated by NTA









BEECH 1900D

Twin engine turboprop aircraft offering a comfortable, pressurized environment with a roomy stand-up cabin and washroom facilities.

Manufacturer: Beechcraft

Cabin: 19 Seats

Flight Crew: 2 Pilots

Flight Attendants: 0

Speed: 509KPH Altitude: 7,620M

DORNIER 328

Designed to offer passengers the comforts of stand up headroom, inflight service, executive seating and a bathroom located in the rear of the aircraft.

Manufacturer: Fairchild Dornier

Cabin: 30 Seats
Flight Crew: 2 Pilots
Flight Attendants: 1
Speed: 620KPH

Altitude: 8,530M

DASH 8-100

A regional airliner able to operate from unprepared airstrips while offering passengers the highest level of onboard amenities, including stand-up headroom, onboard washroom, galley and a flight attendant.

Manufacturer: De Havilland

Cabin: 37 Seats
Flight Crew: 2 Pilots
Flight Attendants: 1
Speed: 460KPH
Altitude: 7,620M

DASH 8-300

DA leader for short field performance, perfect for both cities and remote locations. A spacious 2X2 seating layout, leather seats, and ample headroom for up to 50 passengers. All weather and gravel certified ensuring you can fly anywhere, anytime.

Manufacturer: De Havilland

Cabin: 50 Seats
Flight Crew: 2 Pilots
Flight Attendants: 1

Speed: 450KPH Altitude: 7,620M

BEECHCRAFT KING AIR 350

Known as the Business Heavy Lifter, the Beechcraft King Air 350 is the world's most popular business aircraft in its class. This revolutionary aircraft is equipped with top-of-the-line avionics systems and designed for your comfort with state-of-the-art Flex Cabin capability. The Aircraft provides short field performance enabling it to land at more airports, airfields or landing strips thereby putting you closer to your final destination.


It's impressive fuel efficiency, double-club configuration which can accommodate up to 9 passengers ensures a low operating cost per seat mile thereby delivering consistent cost savings. The spacious cabin, added head and shoulder room, and acoustic technology provides a high standard of cabin comfort. This ensures a smooth and quiet ride in the quietest turbo prop experience available.

*Operated by our sister company, Northern thunderbird Air (NTA).

Click here to Request a Quote







PERFORMANCE



9 Passengers

Cruising Speed 555km/h

Max. Cruising Altitude 12,500m

Min. Runway Length 1,000m

Range - 2,500Km*



SERVICES

BEECHCRAFT KING AIR 350 MEDEVAC

Medical transportation is a serious and urgent need which is why we rely on the Super King Air 350 to provide a fast, efficient and seamless patient transportation service. Configured with specialized and advanced life support systems, our King Air 350 combines speed, comfort and versatility which are especially critical when lives are at stake. Its high dash speed and range couple with a large, pressurized and environmentally controlled cabin, the King Air 350 is capable of transporting patients from remote communities to directly to major city centres.


Capable of operating from short, unimproved runways, the King Air provides additional flexibility during life-and-death situations in remote areas. The King Air 350 Cabin is fitted with medical sleds and cabinetry from reputable major equipment suppliers which allow for easy transportation of all medical supplies, easy cleaning and a comfortable flight experience for the patient and medical personnel.

*Operated by our sister company, Northern Thunderbird Air (NTA).

Click here to Request a Quote









PERFORMANCE

Height(1.45m), Width(1.40m), Length(7.60m)

Cruising Speed 555km/h

Max. Cruising Altitude 12,500m

Min. Runway Length 1,000m

Range - 2,500Km*



SERVICES

BEECHCRAFT 1900D

Known as the "Regional Commuter of the North", the 1900D is a pressurized twin-engine turbine aircraft. High levels of reliability, stand up cabin and extra cargo hold ensures a comfortable and fast journey. Performance, safety and versatility are central characteristics of this aircraft, ensuring no other aircraft in this class flies farther, faster and with such a high weight capacity.

The Beechcraft 1900D is ideal for both passenger and cargo charters, or a combination of the two. The aircraft is capable of operating comfortably and safely in all weather conditions, on long haul trips, and of landing in airports with short runways, thereby solidifying its position as a leader in its category in terms of on-board technology, passenger comfort and commuting flexibility.

Click here to Request a Quote







PERFORMANCE



19 Passengers
Cruising Speed 509km/h

Max. Cruising Altitude 7,620m

Min. Runway Length*

Range - 2,650Km*



SERVICES

DORNIER 328-100

The Dornier 328–100 is a proven high speed aircraft with a highly comfortable cabin, ample headroom and sizeable seat pitch allowing for a comfortable flight experience. With its advanced noise protection technology, passengers enjoy a quiet and relaxing journey. Its excellent start and landing performance ensures the Dornier 328 is capable of landing on short airfields with ease.

This 30 passenger aircraft comes equipped with a full-sized galley-enabling a choice of hot meals, along with the usual beverages and bar. The large cabin has 6ft, 2in stand-up headroom in the aisle, with large overhead bins and a lavatory at the end.







PERFORMANCE



30 Passengers

Cruising Speed 620km/h

Max. Cruising Altitude 8,530m

Min. Runway Length*

Range - 3,514Km*



SERVICES

BOMBARDIER DASH 8-100

Recognized as a Leader in its class for short field performance, the Dash 8-100 is ideal for flights to not only cities but remote locations. Configured with a spacious 2X2 seating layout with comfortable leather seats, the Dash 8-100 provides a reliable air service with ample headroom for up to 37 passengers. All weather and gravel certified, the Dash 8-100 ensures you and your team can fly anywhere, anytime.

Specially designed without standing take-off and landing capabilities, the Dash 8-100 is an ideal choice for short to medium-haul itineraries with great climb and cruising capabilities. With its flexibility, low fuel burn and low maintenance costs, the Dash 8-100 is a cost-efficient aircraft for your transportation and logistic needs.







PERFORMANCE



37 Passengers
Cruising Speed 460km/h

Max. Cruising Altitude 7,620m

Min. Runway Length*

Range - 2,200Km*



SERVICES


BOMBARDIER DASH 8-300

Recognized as a Leader in its class for short-field performance, the Dash 8-300 is ideal for flights to not only cities but remote locations. Configured with a spacious 2X2 seating layout with comfortable leather seats, the Dash 8-300 provides a reliable air service with ample headroom for up to 50 passengers. All weather and gravel certified, the Dash 8-300 ensures you and your team can fly anywhere, anytime.

Specially designed without standing take-off and landing capabilities, the Dash 8- 300 is an ideal choice for short to medium-haul itineraries with great climb and cruising capabilities. With its flexibility, low fuel burn and low maintenance costs, the Dash 8-300 is a cost-efficient aircraft for your transportation and logistic needs.







PERFORMANCE



50 Passengers

Cruising Speed 450km/h

Max. Cruising Altitude 7,620m

Min. Runway Length*

Range - 1,389Km*




SERVICES

WHY CHOOSE US

Direct flights mean more time for you and your team at your destination.

Arrive at your destination safe and on time. Winter driving can pose difficult driving conditions along with poor visibility.

No overcrowded and overloaded airports



UNIQUE COMPETITIVE ADVANTAGES

- Multiple aircraft available for charter- including aircraft with 9 to 50 seats. The comfort and convenience of travelling on your own terms.
- Our private lounge and modern facilities allow you to arrive and board your aircraft in less than 15 minutes.
- Regardless of your destination, group size, or personal preference, we have the aircraft and expertise to make your trip a success.
- We take pride in knowing that our cost-effective and efficient flights allow your business to save time and increase productivity.



CARGO & SCHEDULED SERVICES

CMA currently serves 10+ communities through scheduled flights. Central Mountain Air's agreement with our interline partners – Air Canada and WestJet – allows passengers to take advantage of seamless travel through hub airports.



